# allo release 11.05.23 (allo 2.1.3)

Last updated by | Irone Egbejule | 18 May 2023 at 08:18 BST

#### 1. Introduction 👏



The allo team have been busy working on some new features for you and some bug fixes that have been affecting the functionality of *allo* for our users. Help and support on how to use *allo* features is available on our website <a href="https://heyallo.co/how-to-guide/">https://heyallo.co/how-to-guide/</a> <a href="https://heyallo.co/how-to

#### 2. Overview 💬

We have undergone some bug fixes & added some new features to improve your experience. Some of the changes include a fix of issues concerning admin functions, tweaks to the "Complete forms" & "Submissions" pages and some UI enhancements to help you navigate *allo* easier.

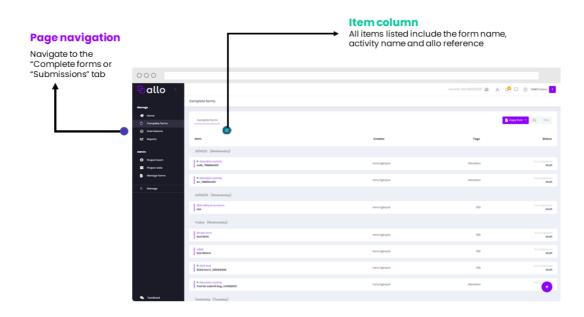
## 3. Impacted users 🤼




- Admin
- All users

### 4. What's new in allo

• Activities in the **item** column on the "Complete forms" and "Submissions" pages are now displayed in the following format: {Activity name/description, allo reference}



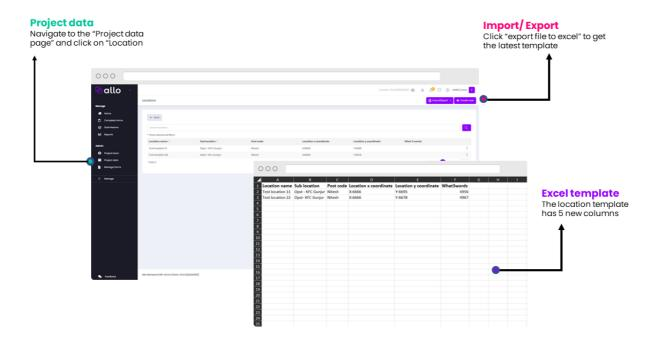
- All forms on the "Complete forms" page are now listed as "draft"
- When filtering by role on the "add new" pop up of the users page, the search prompt now says "Search by role..."
- Users no longer have to select their tenant manually on the allo login page. You can simply log in



- Custom form names can now be seen in the item column on the "Complete forms" and "Submissions" pages
- The following columns have been added to the location template and the allo screen:
  - "Sub location"
  - o "Postcode"
  - "Location X coordinate"
  - "Location Y coordinate"
  - "What3words"

Note\* Users are encouraged to export the new location template

• The create new & edit pop up on the location page now reflects the location template



# 5. Bug fixes 🔮

#### Admin:

- Admin can now successfully add a plant to an allocation activity manually
- Admins can now undo any changes they've made to the settings of a custom by clicking the cancel button